

FABRIC COLLECTION

STRETCH SLIM FIT




Bengal Stripe - SKY

Style 520 Women's 3/4 Sleeve Style 521 Women's Cap Sleeve Style 620 Men's Long Sleeve

Pg 5

SEMI-TAILORED FIT




Window Check - GREY Women's 3/4 Sleeve Style 130 Women's Short Sleeve Style 131 Style 230 Men's Long Sleeve Men's Short Sleeve Style 231

Pg 14



Poplin Stretch - WHITE

Style 500 Women's 3/4 Sleeve Style 501 Women's Cap Sleeve Style 600 Men's Long Sleeve



Fine Chaine WILLER

rine stripe	- WILLE
Style 105	Women's Long Sleeve
Style 106	Women's 3/4 Sleeve
Style 107	Women's Short Sleeve
Style 206	Men's Long Sleeve
Style 207	Men's Short Sleeve

Pg 15



Contemporary Stripe - STONE

Style 540 Women's 3/4 Sleeve Style 541 Women's Cap Sleeve Style 640 Men's Long Sleeve

Pg 7



Classic Stripe - GREY

Style 108	Women's 3/4 Sleeve
Style 109	Women's Short Sleeve
Style 208	Men's Long Sleeve
Style 209	Men's Short Sleeve

Pg 16



Poplin Stretch - BLACK

Style 500 Women's 3/4 Sleeve Style 501 Women's Cap Sleeve Style 600 Men's Long Sleeve

Pg 8



Euro Stripe - WHITE

Style 122	Women's 3/4 Sleeve
Style 123	Women's Short Sleeve
Style 222	Men's Long Sleeve
Style 223	Men's Short Sleeve

Pg 17



Shadow Stripe - GRANITE

Style 510 Women's 3/4 Sleeve Women's Cap Sleeve Style 511 Style 610 Men's Long Sleeve

Pg 9



Herringbone Stripe - STEEL

Style 366 Style 367 Women's 3/4 Sleeve Women's Short Sleeve Style 466 Men's Long Sleeve Men's Short Sleeve Style 467

Pg 18



SEMI-TAILORED FIT

Poplin - WHITE Style 100 Women's 3/4 Sleeve

Style 101 Women's Long Sleeve Style 102 Women's Short Sleeve Style 200 Men's Long Sleeve Style 201 Men's Short Sleeve

Pg 10



Mini Check - GREY

Style 324 Women's 3/4 Sleeve Style 325 Women's Short Sleeve Style 424 Men's Long Sleeve Style 425 Men's Short Sleeve

Pg 19



Oxford - WHITE

Women's 3/4 Sleeve Women's Long Sleeve Women's Short Sleeve Men's Long Sleeve Men's Short Sleeve Style 300 Style 301 Style 302 Style 400 Style 401 Style 402 Men's L/S Double Cuff

Pg 11



Classic Check - ASH

Style 370	Women's 3/4 Sleeve
Style 371	Women's Short Sleeve
Style 470	Men's Long Sleeve
Style 471	Men's Short Sleeve

Pg 20



Self Stripe - WHITE

Style 360 Women's 3/4 Sleeve Style 361 Women's Short Sleev Women's Short Sleeve Style 460 Men's Long Sleeve Style 461 Men's Short Sleeve

Pg 12



Pinfeather Stripe - GREY

Style 118	Women's 3/4 Sleeve
Style 119	Women's Short Sleeve
Style 218	Men's Long Sleeve
Style 219	Men's Short Sleeve

Pg 21



Self-Pattern Check - SILVER

Style 320 Women's 3/4 Sleeve Style 321 Women's Short Sleeve Style 420 Men's Long Sleeve Style 421 Men's Short Sleeve

Pg 13



Chambray - GRAPHITE

Style 160	Women's 3/4 Sleeve
Style 161	Women's Short Sleeve
Style 264	Men's Long Sleeve
Style 265	Men's Short Sleeve

Pg 22

SEMI-TAILORED FIT



Mini Check - BLUE

Style 324 Women's 3/4 Sleeve Style 325 Women's Short Sleeve Style 424 Men's Long Sleeve Style 425 Men's Short Sleeve

Pg 32


SEMI-TAILORED FIT



Multi Stripe - DARK GREY

Style 124 Women's 3/4 Sleeve Style 125 Women's Short Sleeve Style 224 Men's Long Sleeve Style 225 Men's Short Sleeve


Pg 23



Pinfeather Stripe - BLUE

Style 118 Women's 3/4 Sleeve Style 119 Women's Short Sleeve Style 218 Men's Long Sleeve Style 219 Men's Short Sleeve

Pg 33



Pin Stripe - GUNMETAL

Style 362 Women's 3/4 Sleeve Style 363 Women's Short Sleeve Style 462 Men's Long Sleeve Style 463 Men's Short Sleeve

Pg 24



Soft Stripe - BLUE

Style 336 Women's 3/4 Sleeve Style 337 Women's Short Sleeve Style 436 Men's Long Sleeve Style 437 Men's Short Sleeve

Pg 34



Contrast Stripe - MIDNIGHT

Style 368 Women's 3/4 Sleeve Style 369 Women's Short Sleeve Style 468 Men's Long Sleeve Style 469 Men's Short Sleeve

Pg 25



Chambray - INDIGO

Style 160 Women's 3/4 Sleeve Style 161 Women's Short Sleeve Style 264 Men's Long Sleeve Style 265 Men's Short Sleeve

Pg 35



Dark Stripe - CHARCOAL

Style 135 Women's Long Sleeve Style 136 Women's 3/4 Sleeve Style 137 Women's Short Sleeve Style 236 Men's Long Sleeve Style 237 Men's Short Sleeve

Pg 26



Fashion Stripe - PURPLE

Style 322 Women's 3/4 Sleeve Style 323 Women's Short Sleeve Style 422 Men's Long Sleeve Style 423 Men's Short Sleeve

Pg 36



Self Stripe - BLACK

Style 360 Women's 3/4 Sleeve Style 361 Women's Short Sleeve Style 460 Men's Long Sleeve Style 461 Men's Short Sleeve

Pg 27



Fashion Stripe - LIME

Style 322 Women's 3/4 Sleeve
Style 323 Women's Short Sleeve
Style 422 Men's Long Sleeve
Style 423 Men's Short Sleeve

Pg 37



Fine Stripe - BLACK

Style 106 Women's 3/4 Sleeve Style 107 Women's Short Sleeve Style 206 Men's Long Sleeve Style 207 Men's Short Sleeve

Pg 28



Tonal Stripe - SAPPHIRE

Style 364 Women's 3/4 Sleeve
Style 365 Women's Short Sleeve
Style 464 Men's Long Sleeve
Style 465 Men's Short Sleeve

Pg 38



Poplin - BLACK

Style 100 Women's 3/4 Sleeve
Style 101 Women's Long Sleeve
Style 102 Women's Short Sleeve
Style 200 Men's Long Sleeve
Style 201 Men's Short Sleeve

Pa 29



Poplin - ROYAL

Style 100 Women's 3/4 Sleeve
Style 102 Women's Short Sleeve
Style 200 Men's Long Sleeve
Style 201 Men's Short Sleeve

Pg 39



Three Way Stripe - BLUE

Style 112 Women's 3/4 Sleeve Style 113 Women's Short Sleeve Style 212 Men's Long Sleeve Style 213 Men's Short Sleeve

Pg 30



Double Pocket - BLUE

Style 729 Women's Rolled-Up Short Sleeve Style 828 Men's Long Sleeve Style 829 Men's Short Sleeve

Pg 40



Oxford Stripe - BLUE

Style 318 Women's 3/4 Sleeve Style 319 Women's Short Sleeve Style 418 Men's Long Sleeve Style 419 Men's Short Sleeve

Pg 31



Bold Stripe - SLATE

Style 342 Women's 3/4 Sleeve Style 343 Women's Short Sleeve Style 442 Men's Long Sleeve Style 443 Men's Short Sleeve

Pg 41



slim fit stretch

Our new stretch slim fit options were designed for the fashion conscious person of today. The ultimate in shirting fashion our stretch slim fit gives a more tailored fit whether worn in, or left out. With the added benefit of stretch, our latest designs are some of the highest quality fabrics and most comfortable shirts created to date.









Fabric Content

Women's Sizes
6 8 10 12 14 16 18 20 22 24 26

Men's Sizes

Style 600 White



Style 500 White



Style 501 White







Poplin

Fit Semi-Tailored

Fabric Content

Women's Sizes
6 8 10 12 14 16 18 20 22 24 26

Men's Sizes



Style 100 White



Style 102 White Women's Short Sleeve



Style 200 White Men's Long Sleeve



Style 201 White Men's Short Sleeve

White

Style 101 White Long Sleeve





Style 402 White Men's Double Cuff



Style 401 White Men's Short Sleeve



Style 300 WhiteWomen's 3/4 Sleeve



Style 301 WhiteWomen's Long Sleeve



Style 302 WhiteWomen's Short Sleeve





Window Check





Semi-Tailored

Fabric Content

60% Cotton, 40% Polyester

Women's Sizes
6 8 10 12 14 16 18 20 22 24 26

Men's Sizes 38 39 40 41 42 43 44 46 48 50





Style 230 Grey Men's long Sleeve



Style 130 Grey Women's 3/4 Sleeve



Style 131 Grey Women's Short Sleeve







Style 106 White Women's 3/4 Sleeve



Style 107 WhiteWomen's Short Sleeve



Style 206 White Men's Long Sleeve

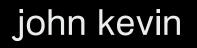


Style 207 White Men's Short Sleeve



Our semi-tailored range of shirts feature timeless classic styling with a modern edge.

Comfortable and confident, with cotton rich fabrics, multiple sleeve options and the superior finish that you expect from a John Kevin quality tailored shirt.





Style 209 Grey Men's Short Sleeve



Style 108 Grey Women's 3/4 Sleeve



Style 109 GreyWomen's Short Sleeve







Classic Check



Ash



Style 370 Ash
Women's 3/4 Sleeve



Style 470 Ash Men's Long Sleeve



Style 471 AshMen's Short Sleeve

















Charcoal

Style 135 Charcoal Women's Long Sleeve



6 8 10 12 14 16 18 20 22 24 26

Men's Sizes

38 39 40 41 42 43 44 46 48 50





Style 136 Charcoal Women's 3/4 Sleeve




Style 137 CharcoalWomen's Short Sleeve



Style 236 Charcoal Men's Long Sleeve



Style 237 Charcoal Men's Short Sleeve









Style 100 Black Women's 3/4 Sleeve



Style 102 BlackWomen's Short Sleeve




Style 200 Black Men's Long Sleeve



Style 201 Black Men's Short Sleeve









Blue



Style 325 BlueWomen's Short Sleeve



Style 424 Blue Men's Long Sleeve



Style 425 Blue
Men's Short Sleeve













Purple




Style 423 Purple Men's Short Sleeve



Style 322 Purple Women's 3/4 Sleeve




Style 323 Purple
Women's Short Sleeve













Measurement Guide

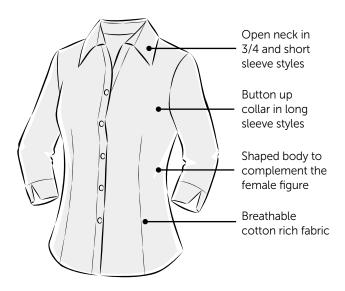
The john kevin fit

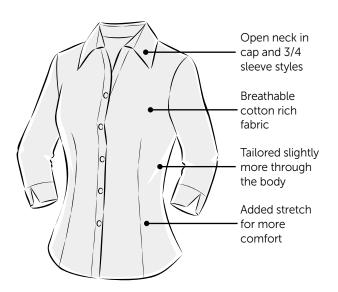
We recognise that each individual prefers different styles and fits. So now John Kevin has the perfect fit for everyone. Our semi-fitted styles have been designed with classic styling in mind and the final result is a contemporary shirt with a professional edge that compliments most body types. For the fashion conscious individual who prefers a more fitted garment we suggest trying our new stretch slim fits for a more modern look. Should you require more information than listed below consult further with your uniform specialist.

WOMEN'S SEMI-TAILORED FIT

WOMEN'S STRETCH SLIM FIT

NEW



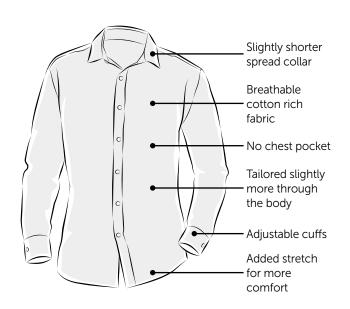


MEN'S SEMI-TAILORED FIT

MEN'S STRETCH SLIM FIT

NEW



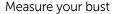


How to measure to order your correct size

To ensure you are satisfied with your John Kevin purchase, we advise that you follow this fitting guide when selecting your product. Women should measure the fullest part of the bust, adding allowance for comfort; measure your waist at the smallest part of the torso; and measure around the fullest part of the hip area for a comfortable fit. For men, measure the base of the neck, adding a centimetre for comfort; measure the fullest part of the upper torso as your chest guide; and to measure the sleeve, start at the centre point of the back of the neck, measure across to the top of the shoulder and down to the wrist.

WOMEN'S SIZING CHART







Measure your waist



Measure your hips

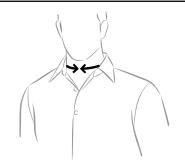
MEASUREMENT GUIDELINE FOR WOMEN

Size (cm)	6	8	10	12	14	16	18	20	22	24	26
To fit bust	80	85	90	95	100	105	110	115	120	125	130
To fit waist	70	75	80	85	90	95	100	105	110	115	120
To fit hips	85	90	95	100	105	110	115	120	125	130	135

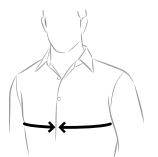
WOMEN'S STRETCH SLIM FIT

As above except stretch slim fit shirts are 5cm slimmer through the body

MEN'S SIZING CHART



Measure your neck



Measure your chest



Measure your sleeve length

MEASUREMENT GUIDELINE FOR MEN

Size (cm)	38	39	40	41	42	43	44	46	48	50
To fit neck	38	39	40	41	42	43	44	46	48	50
To fit chest	92	96	100	104	108	112	118	124	130	134
Sleeve Length	84	85	86	88	89	90	90	92	92	92

MEN'S STRETCH SLIM FIT

Sleeve Length	85	86	87	89	90	91	91	93	93	93
---------------	----	----	----	----	----	----	----	----	----	----

As above except stretch slim fit shirts are 4cm slimmer through the body

